

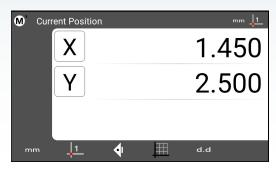
The Mx100

-A *simple* and reliable readout solution for encoder based measuring systems.



*Supporting Keypad and Touchscreen control.

*Ideal for Optical Comparators, Measuring Microscopes, or any Metrology device requiring encoder supported measurement.



• Clean, Intuitive Design

Combining a familiar user experience with current touchscreen conventions, the Mx100 readout can quickly be integrated into your process while being accessible to a wide range of users.

Positional Display

Display Absolute and Incremental encoder positions from up to 3 connected encoders. Simple zero and preset functions provide quick assessment of relative encoder displacement.

RS232 Output

Send positional readings out of the on-board RS232 port to popular data collection programs.

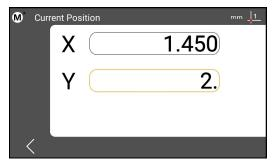
• Measuring Machine Integration

Ask your MetLogix representative about the wide variety of encoder interface technologies and other hardware supported in the Mx100 Digital Readout.

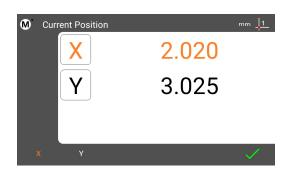
• Support for All Current "Industry Standard" Software Stage Calibration Methodologies

Robust and reliable machine calibration can be achieved using popular machine correction methods including Linear Error Correction(LEC), Segmented Linear Correction(SLEC), and squareness correction.

-Absolute and incremental display of encoder position.



-Preset specific positions.



-Send positional values through RS232.

MetLogix

• Robust and shop hardened digital readout

A sealed rubber keypad and durable powder coated enclosure provide lasting performance and trouble free operation in a variety of shop and laboratory conditions.

Mx100 Specifications:

Display: 7" Color 1024 X 600 LCD, with an LED backlit capacitive touch screen.

Power: Power supply(included): 100-240VAC, 50/60Hz, 0.8A.

Power Input to Mx200: 12V.

Agency Approvals: CE

DRO Dimensions: 286mm wide x 51mm deep x 162 mm high

DRO Baseplate Dimensions: 120mm wide x 125mm deep x 9.5mm high

Mounting Options:

OEM mount: Two Riser Blocks providing up to 4 distinct

viewing angles, using (2) M6 threaded holes, spaced 38mm.

RAM ball mount: One Riser Block with 1.5" RAM Ball.

Base plate: Base Plate with two Riser Blocks providing up to 4 distinct viewing angles from the base.



Help and Resources.

Please visit the support section at www.metlogix.com for access to Metlogix product documentation.

Watch tutorial videos for popular Mx functions at http://www.youtube.com/metlogix

Join the discussion on Facbook, search "Metlogix".



MetLogix Mx Series Features Matrix

	Mx100	Mx200
Optical Edge Detection		
Video Edge Detection		
Advanced Video Probe Group		
Field of View Functions		
Superimage Frame Stitching		
Geometric Functions		
Graphic-Based Constructions		-
Multi-UCS Datuming		
Tolerancing		
Data Export and Reporting		
Part Programming and Playback		
User Account Control		
Part View Display		
Feature Annotation		
Video Image Archiving		
lmage Markup		
Multi-Language Support		
XY, XYZ or XYQ Axis Support		
Touchprobe/3D Option		

Part number 16010-00 October 2019 © Copyright 2019 All rights reserved. MetLogix, Inc.



175 Canal Street, Suite 503 Manchester, NH 03101 USA■ Tel: 603.836.4452Fax: 603.369.6499■ Email: support@metlogix.com■ Web:www.metlogix.com