

# **HEIDENHAIN**

### **SALES & SERVICE:**

### A Tech Authority, Inc.

13745 Stockton Äve. Chino CA 91710 909-614-4522 sales@atechauthority.com

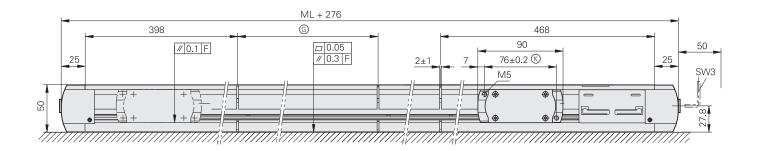


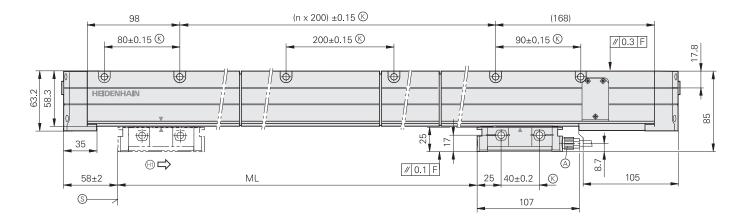
# LC 200 Series

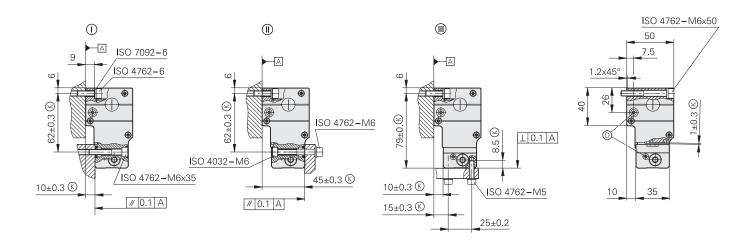
Absolute Linear Encoders for Large Measuring Lengths

LC 200 Series

- Absolute linear encoders for measuring lengths up to 28 m
- 0.01 µm resolution
- Minimized interpolation error
- Simplified mounting







mm Tolerancing ISO 8015 ISO 2768 - m H < 6 mm: ±0.2 mm

- ⊕, ₪,
- (III) = Mounting options
- F = Machine guideway
- O = Cable connection usable at either end
- $\otimes$  = Required mating dimensions
- © = Compressed-air connection usable at either end
- © = Beginning of measuring length ML (= 100 mm absolute)
- © = Housing section length
- $\oplus$  = Direction of scanning unit motion for output signals in accordance with interface description



Specifications	LC 211 <sup>1)</sup>	LC 281 <sup>1)</sup>
<b>Measuring standard</b> Coefficient of linear expansion	METALLUR steel scale tape with absolute track and incremental track, grating period 40 $\mu$ m Same as machine base (e.g. $\alpha_{therm} \approx 10 \times 10^{-6} \text{ K}^{-1}$ for cast iron)	
Accuracy grade	± 5 μm	
Measuring length ML* in mm	4240 mm to 28040 mm in 200 mm steps Kit with single-section METALLUR steel scale tape and housing section lengths	
Functional safety <sup>2)</sup> For applications up to	<ul> <li>SIL-2 according to EN 61 508</li> <li>Category PL d according to EN ISO 13 849-1:2008</li> </ul>	-
Absolute position values	EnDat 2.2	
Ordering designation	EnDat 22	EnDat 02
Resolution	0.01 µm	
Clock frequency	≤ 16 MHz	≤ 2 MHz
Calculation time t <sub>cal</sub>	≤ 5 µs	
Incremental signals	-	$\sim$ 1 V_{PP}
Signal period	-	40 µm
Cutoff frequency –3 dB	-	≥ 250 kHz
Electrical connection	Separate adapter cable connectable at both ends of mounting block (see <i>Linear Encoders</i> catalog)	
Cable length	$\leq$ 100 m (with HEIDENHAIN cable at clock frequency $\leq$ 8 MHz)	
Power supply	DC 3.6 to 14 V	
Power consumption (max.) <sup>3)</sup>	$At 14 V: \le 1.5 W$ $At 3.6 V: \le 1.1 W$	
Current consumption (typical)	At 5 V: 225 mA (without load)	
Traversing speed	≤ 120 m/min (≤ 180 m/min upon request)	
Required moving force	≤ 15 N	
Vibration 55 to 2000 Hz Shock 11 ms Acceleration	$\leq 300 \text{ m/s}^2$ (EN 60068-2-6) $\leq 300 \text{ m/s}^2$ (EN 60068-2-27) $\leq 100 \text{ m/s}^2$ in measuring direction	
Operating temperature	0 °C to 50 °C	
Protection EN 60529	IP 53 when installed according to mounting instructions, IP 64 with sealing air from DA 300	
Weight	1.3 kg + 3.6 kg/m measuring length	

\* Please select when ordering <sup>1)</sup> Prototypes are available <sup>2)</sup> Certification is being sought <sup>3)</sup> See *General Electrical Information* at *www.heidenhain.de* 

## Advantages of the LC 200

### Absolute up to 28 m measuring length

The LC 200 sets new standards in linear measurement on long machine-tool axes. The advantages of absolute position acquisition are now also available for measuring lengths up to 28 meters. Reference runs, which can be particularly cumbersome on long axes, become unnecessary because the absolute position value is available immediately upon switchon.

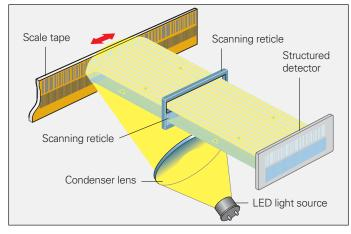
A METALLUR steel scale tape serves as measuring standard. Even with large measuring lengths, the position value is formed from only two graduation tracks. The absolute track with its serial code structure provides unique values over its entire length. The additional, incremental track is interpolated for the position value. The information from the two tracks is processed to attain a high-resolution, absolute position value.


#### **Highly integrated scanning**

The highly integrated opto-ASIC permits scanning with high output signal quality. The opto-ASIC makes it possible to design more compact single-field scanning technology. Apart from increasing the tolerance to contamination, this allows a smaller scanning unit with increased rigidity in measuring direction. The LC 200 is therefore attractive for use for length measurement on linear motors. A further advantage is the expanded power supply of 3.6 V to 14 V.

#### **Simplified Mounting**

Like the LB 382, the LC 200 is assembled on the machine from individual components. The housing sections feature an improved mounting and sealing technology. An integrated seal on the face and a tongue and groove system make it possible to lightly slide the housing sections together. Large mounting tolerances facilitate assembly of the entire system.





Scanning principle

 $\ensuremath{\mathsf{METALLUR}}$  steel scale tape with absolute and incremental track

HEIDENHAIN

DR. JOHANNES HEIDENHAIN GmbH Dr.-Johannes-Heidenhain-Straße 5 83301 Traunreut, Germany <sup>®</sup> +49 8669 31-0 <sup>™</sup> +49 8669 5061 E-mail: info@heidenhain.de

www.heidenhain.de

For catalogs, brochures and product information sheets, visit www.heidenhain.de/docu

### SALES & SERVICE:

A Tech Authority, Inc. 13745 Stockton Ave. Chino CA 91710 909-614-4522 sales@atechauthority.com